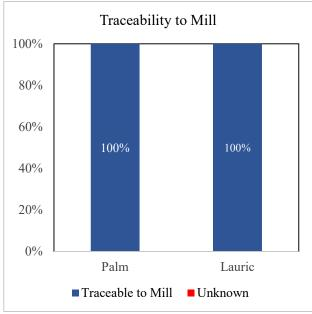


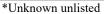
ADM Czernin S.A. - Czernin

Traceability Summary – January 2022 - December 2022

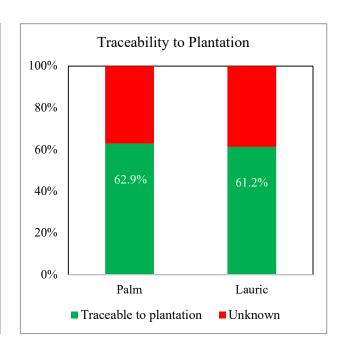
Refinery details								
Parent Name Refiner Name		RSPO Status	Latitude	Longitude	Address			
Archer Daniels Midland	Czernin S.A.	Yes-	53.909495°	19.087248°	Górki 14, 82-400 Sztum, Poland			
Company (ADM)		SG/ MB						

Traceability to Mill	Palm ¹	Lauric ²
Traceability to Mill	100%	100%
Unknown*	0%	0%
Traceability to Plantation	Palm ¹	Lauric ²
Traceable to Plantation	62.9%	61.2%
Unknown*	37.1%	38.8%



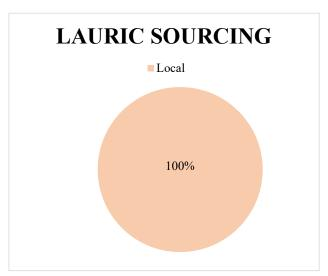


- 1 Palm based
- 2 Palm Kernel based



The chart below represents total volumes of palm products sourced from various origins into Czernin in January 2022 - December 2022:





Local: products which originate from refineries in Europe.

Last Updated: 28 April 2023



ADM Czernin S.A.

List of supplying refineries: January 2022-December 2022

Country	Parent Company	Refinery	RSPO Status	Latitude	Longitude	Address	Palm	Lauric	Palm TtP%	Lauric TtP%
Germany	Olenex Holdings B.V.	Olenex Edible Oils GmbH- Brake	Yes - SG/MB	53.346104°	8.492367°	Nordstrasse 40, 26919 Brake, Germany		х	84.1	57.5
Germany	Olenex Holdings B.V.	Olenex Edible Oils GmbH Werk - Werk Noblee	Yes - SG/MB	53.472114°	9.963924°	Seehafenstrasse 24 21079 Hamburg, Germany	x	х	99.3	80.7
Germany	Olenex Holdings B.V.	Olenex Edible Oils GmbH – OMH	Yes - SG/MB	53.518827°	9.953982°	Nippoldstrasse 117 21107 Hamburg, Germany	х		100.0	N/A
The Netherlands	Olenex Holdings B.V.	Olenex Edible Oils B.V.	Yes - SG/MB	51.885923°	4.329312°	Vondelingenweg 540 (Harbour no. 3269), 3196 KK Rotterdam, the Netherlands	х		74.1	71.6

Olenex makes no representation or warranty as to the accuracy and completeness of any third party information contained herein.

Any third party information obtained from this document, intended for use or inclusion in any other document, should be independently verified prior to its use or inclusion.

Last Updated: 28 April 2023



NDPE Implementation Reporting Framework*

ADM Czernin S.A. - Czernin

Olenex has made significant improvements, which include transparently reporting progress on the implementation of various supply chain initiatives and activities. However, we also recognize there is a need for a clearer and consistent way to measure and communicate NDPE progress. Hence, since 2019, Olenex, through Wilmar, has actively participated in the NDPE Implementation Reporting Framework (IRF), which is led by Proforest.

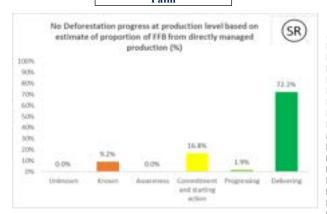
The IRF categorizes supplier mills into various pre-defined categories of progress, with a primary objective to evaluate the mills along the three respective pillars of Deforestation, Peat and Exploitation. The categorization process involves collection of data related to:

- i. Certification status
- ii. Monitoring and verification systems
- iii. Grievances
- iv. Sourcing information
- v. Progress on own estates and third-party supply

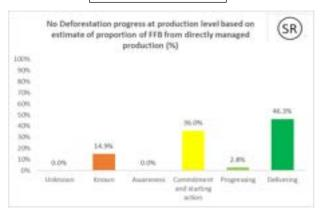
For more information on the NDPE Implementation Reporting Framework: https://ndpeirf.files.wordpress.com/2020/05/ndpe-irf_summary.pdf

Deforestation progress at production level based on estimate of proportion of FFB from directly managed production

Palm

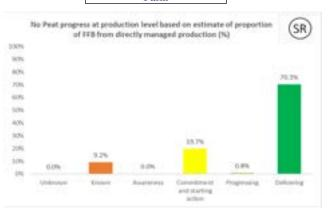


Lauric

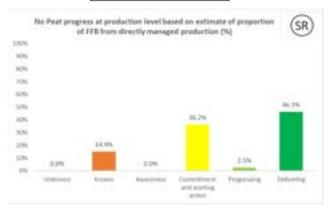


Progress at mill level (peat)

Palm



Lauric



^{*}Olenex reports IRF profiles on an annual basis. These profiles represent data basis FY2022.